





Product Characteristics

Test Your Oven

Freezer-to-Oven Frozen Roll Dough

Thaw, Proof & Bake Frozen Roll Dough

Troubleshooting

Recipes & Merchandising

PILLSBURY'S RIGHT TO WIN

Complete portfolio for every operator need Consistent product from case to case Homemade taste & appearance

Click on the "Product Characteristics" tab to begin

Product Characteristics

Ø

Click



Product Characteristics



· Variety ·

Diverse portfolio of products to meet the needs of every operation

Formats: Freezer-to-Oven and Thaw, Proof & Bake

Types: Traditional Rolls, Twirls (made with biscuit dough), and Twists

Flavors:

 Cinnamon (All types)
Caramel, Orange and Chocolate (Twirls only)

Sizes: 0.9oz - 6.5oz (varying diameters and heights)

Test Your Oven

Product

Characteristics

Freezer-to-Oven Frozen Roll Dough

Thaw, Proof & Bake Frozen Roll Dough

Troubleshooting

Product Characteristics



•Dependable •

Consistent, scratch-like quality operators want and patrons crave

Product Characteristics

Test Your Oven

Freezer-to-Oven Frozen Roll Dough

Thaw, Proof & Bake Frozen Roll Dough

Troubleshooting

Product

Characteristics

Test Your Oven

Product Characteristics



Convenient

Ease of use and simple preparation helps maximize back-of-house labor and minimizes waste

Freezer-to-Oven Frozen Roll Dough

Thaw, Proof & Bake Frozen Roll Dough

Troubleshooting

Product

Characteristics

Test Your Oven

Product Characteristics



• Quality • Contain no artificial flavors, no colors from artificial sources and are PHO free

Freezer-to-Oven Frozen Roll Dough

Thaw, Proof & Bake Frozen Roll Dough

Troubleshooting

Test Your ()ven

Product Characteristics

Test Your Oven

Freezer-to-Oven Frozen Roll Dough

Thaw, Proof & Bake Frozen Roll Dough

Troubleshooting

Recipes & Merchandising An oven that doesn't run true to its temperature setting is unreliable and, more often than not, the cause of disappointing results. Before baking, make sure your oven is properly calibrated.



 Watch the Oven Calibration video
Adjust oven temperature accordingly
Bake cinnamon rolls at the adjusted temp. Note how long the baking process takes



oven calibration steps

Product

Characteristics

Test Your Oven



Pillsbury[™] delivers a scratch-like appearance and homeade taste in a convenient freezer-to-oven format with no proofing required.





freezer-to-oven overview

Freezer-to-Oven Frozen Roll Dough

Thaw, Proof & Bake Frozen Roll Dough

Troubleshooting

Product

Characteristics

Test Your Oven

Freezer-to-Oven

Frozen Roll Dough

Thaw, Proof & Bake

Frozen Roll Dough

Troubleshooting

Freezer-to-Oven Frozen Roll Dough

Pillsbury[™] delivers a scratch-like appearance and homeade taste in a convenient freezer-to-oven format with no proofing required.



Click each icon to learn more


Product

Characteristics

Test Your Oven



Pillsbury[™] delivers a scratch-like appearance and homeade taste in a convenient freezer-to-oven format with no proofing required.





Cinnamon Rolls

- The perfect balance of soft, moist dough and sweet cinnamon flavor
- Multiple formats (Best™, Plus ™ Supreme™, Whole Grain) and sizes (Mini-Large) available to meet the needs of every operator

Freezer-to-Oven Frozen Roll Dough

Thaw, Proof & Bake Frozen Roll Dough

Troubleshooting

Product

Characteristics



Pillsbury[™] delivers a scratch-like appearance and homeade taste in a convenient freezer-to-oven format with no proofing required.





Twirl Dough

- Unique biscuit-like dough bakes to a flaky, golden brown with a tender, moist center and sweet filling
- Available in Cinnamon, Orange, Chocolate and Caramel filling varieties

Test Your Oven

Freezer-to-Oven Frozen Roll Dough

Thaw, Proof & Bake Frozen Roll Dough

Troubleshooting

Product

Characteristics

Freezer-to-Oven Frozen Roll Dough

Pillsbury[™] delivers a scratch-like appearance and homeade taste in a convenient freezer-to-oven format with no proofing required.





Twist Dough

 Unique danish-like dough twisted around a sweet cinnamon filling delivers homestyle indulgence in 4.25 ounce cinnamon roll twists

Freezer-to-Oven Frozen Roll Dough

Test Your Oven

Thaw, Proof & Bake Frozen Roll Dough

Troubleshooting

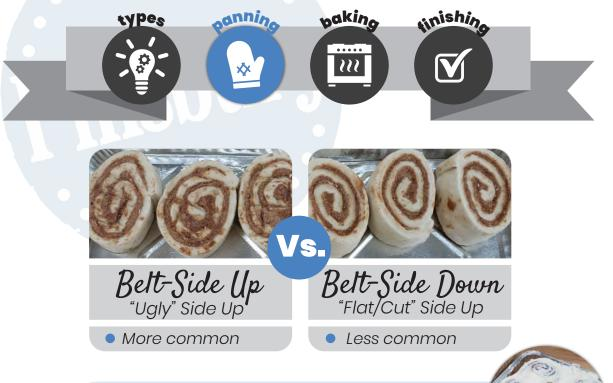
Product

Characteristics

Test Your Oven



Pillsbury[™] delivers a scratch-like appearance and homeade taste in a convenient freezer-to-oven format with no proofing required.





Dough should only be panned belt-side down when baking rolls in a tin to be flat iced.

Dough pieces should be spaced on the pan to allow for expansion during the baking process.

Freezer-to-Oven Frozen Roll Dough

Thaw, Proof & Bake Frozen Roll Dough

Troubleshooting

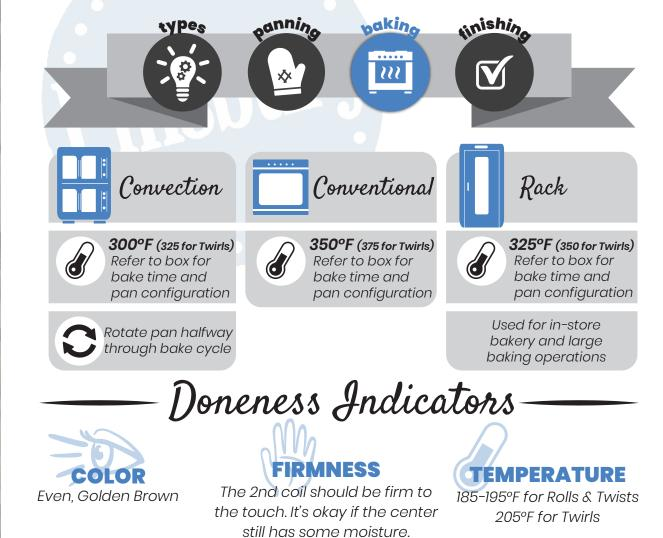
Product

Characteristics

Test Your Oven



Pillsbury[™] delivers a scratch-like appearance and homeade taste in a convenient freezer-to-oven format with no proofing required.



Freezer-to-Oven Frozen Roll Dough

Thaw, Proof & Bake Frozen Roll Dough

Troubleshooting

Product

Characteristics

Test Your Oven

Freezer-to-Oven

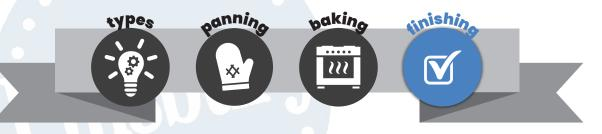
Frozen Roll Dough

Thaw, Proof & Bake Frozen Roll Dough

Troubleshooting



Pillsbury[™] delivers a scratch-like appearance and homeade taste in a convenient freezer-to-oven format with no proofing required.





COOLING

Once out of the oven, Allow 10-15 minutes of cooling for the product to finish baking.



GLAZING

Glazing should take place after cooling but while the product is still warm. It's function is to extend shelf-life and protect rolls from drying out. Not required for immediate service.



finishing techniques



ICING

After glazing, icing can be applied to rolls, along with additional decorations

Product

Characteristics

Test Your Oven

Freezer-to-Oven

Frozen Roll Dough



Pillsbury[™] delivers a scratch-like appearance and homeade taste in 3 varieties of thaw, proof & bake frozen cinnamon roll dough.





intro to proof & bake

Thaw, Proof & Bake Frozen Roll Dough

Troubleshooting



Pillsbury[™] delivers a scratch-like appearance and homeade taste in 3 varieties of thaw, proof & bake frozen cinnamon roll dough.





Product Characteristics

Test Your Oven

Freezer-to-Oven Frozen Roll Dough

Thaw, Proof & Bake Frozen Roll Dough

Troubleshooting

Product

Characteristics



Pillsbury[™] delivers a scratch-like appearance and homeade taste in 3 varieties of thaw, proof & bake frozen cinnamon roll dough.





Best Cinnamon Rolls

 Gooey, delicious rolls made with soft, moist bread-like dough. Delivers great taste at a reasonable price

Freezer-to-Oven Frozen Roll Dough

Test Your Oven

Thaw, Proof & Bake Frozen Roll Dough

Troubleshooting

Product

Characteristics

Test Your Oven



Pillsbury[™] delivers a scratch-like appearance and homeade taste in 3 varieties of thaw, proof & bake frozen cinnamon roll dough.





Plus Cinnamon Rolls

- Rich, Flaky laminated dough with a light citrus flavor wrapper around a sweet, mellow cinnamon filling
- These rolls will bake up shorter and wider

Freezer-to-Oven Frozen Roll Dough

Thaw, Proof & Bake Frozen Roll Dough

Troubleshooting

Product

Characteristics

Test Your Oven

Freezer-to-Oven

Frozen Roll Dough



Pillsbury[™] delivers a scratch-like appearance and homeade taste in 3 varieties of thaw, proof & bake frozen cinnamon roll dough.







- Gourmet appearance with the ultimate indulgent flavor
- Šoft, tender dough, high walls and loaded with gooey cinnamon filling in a plate-filing size

Thaw, Proof & Bake **Frozen Roll Dough**

Troubleshooting

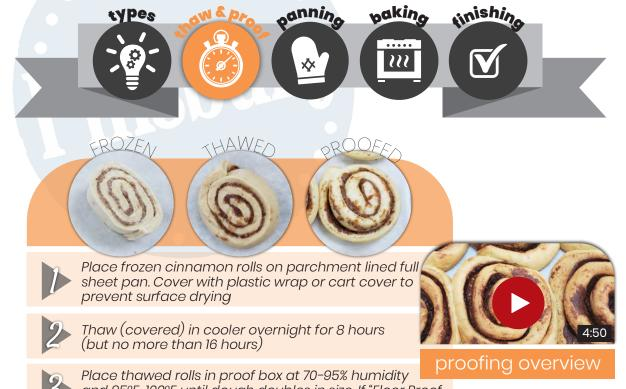
Product

Characteristics

Test Your Oven



Pillsbury[™] delivers a scratch-like appearance and homeade taste in 3 varieties of thaw, proof & bake frozen cinnamon roll dough.





and 95°F-100°F until dough doubles in size. If "Floor Proofing", keep plastic cover on cart and move cart to warm location until product doubles in size



Dimple Test

To confirm if rolls are ready to be baked, gently press the side of a roll with your finger. It should leave a small indentation (dimple). If it bounces back, the product needs more proof time; if it collapses, the product is overproofed.

Freezer-to-Oven **Frozen Roll Dough**

Thaw, Proof & Bake **Frozen Roll Dough**

Troubleshooting


Product

Characteristics

Test Your Oven



Pillsbury[™] delivers a scratch-like appearance and homeade taste in 3 varieties of thaw, proof & bake frozen cinnamon roll dough.





Dough should only be panned belt-side down when baking rolls in a tin to be flat iced.

Dough pieces should be spaced on the pan to allow for expansion during the baking process.

Freezer-to-Oven Frozen Roll Dough

Thaw, Proof & Bake Frozen Roll Dough

Troubleshooting

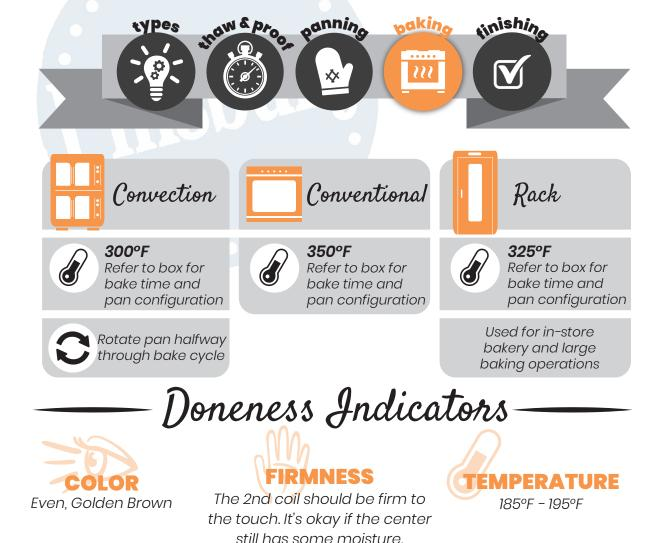
Product

Characteristics

Test Your Oven



Pillsbury[™] delivers a scratch-like appearance and homeade taste in 3 varieties of thaw, proof & bake frozen cinnamon roll dough.



Freezer-to-Oven Frozen Roll Dough

Thaw, Proof & Bake Frozen Roll Dough

Troubleshooting

Product

Characteristics

Test Your Oven

Thaw, Proof & Bake Frozen Roll Dough

Pillsbury[™] delivers a scratch-like appearance and homeade taste in 3 varieties of thaw, proof & bake frozen cinnamon roll dough.





COOLING

Once out of the oven, Allow 10-15 minutes of cooling for the product to finish baking.

GLAZING

Glazing should take place after cooling but while the product is still warm. It's function is to extend shelf-life and protect rolls from drying out. Not required for immediate service.



ICING After glazing, icing can be applied to rolls, along with additional decorations



finishing techniques

Freezer-to-Oven Frozen Roll Dough

Thaw, Proof & Bake Frozen Roll Dough

Troubleshooting

Troubleshooting


Product Characteristics

Test Your Oven

Freezer-to-Oven Frozen Roll Dough

Thaw, Proof & Bake Frozen Roll Dough

Troubleshooting



Troubleshooting

Product Characteristics

Test Your Oven

Freezer-to-Oven Frozen Roll Dough

Thaw, Proof & Bake Frozen Roll Dough

Troubleshooting

Recipes & Merchandising





Underbaked





- HOW TO RESOLVE:



The cut side looks smooth and slightly pinched. Only bake cut side-up if you are baking in foil pans and will be smearing icing across the top in a single layer.



The belt side looks rough and is often referred to as the "Ugly" side. This side should be facing up when baking cinnamon rolls that will be dipped or string iced (most common).

Troubleshooting

Product Characteristics

Test Your Oven

Freezer-to-Oven Frozen Roll Dough

Thaw, Proof & Bake Frozen Roll Dough

Troubleshooting

Recipes & Merchandising





The product could be expired. Check code date on box to confirm.

Troubleshooting

Product Characteristics

Test Your Oven

Freezer-to-Oven Frozen Roll Dough

Thaw, Proof & Bake Frozen Roll Dough

Troubleshooting



the week of Roll the work of Roll the wo

HOW TO RESOLVE:



Doneness is determined by an even golden brown top, firm second coil and internal temperature of 185-195°F for Rolls & Twists and 205°F for Twirls.



Underbaked products tend to collapse after baking. If internal temperature was not taken but the color is golden brown with a firm second coil, then allow cinnamon rolls to rest on tray for 10 minutes for carryover baking.

Troubleshooting

Product Characteristics

Test Your Oven

Freezer-to-Oven Frozen Roll Dough

Thaw, Proof & Bake Frozen Roll Dough

Troubleshooting





HOW TO RESOLVE:



If the roll is more than double in size it could be overproofed. To test, touch the side of a roll with your finger. If it leaves a dimple, it's ready. If it collapses/deflates, it's overproofed. You can still bake it, but the center will be hollow.



If rolls flow together, increase spacing on the pan, or you can bake them in a convection oven. If baking in a reel oven, there will naturally be more flow. Additional space may be required.

Recipes & Merchandising



twist hearts

additional recipes

General Mills Convenience & Foodservice