

## Pillsbury<sup>TM</sup> Biscuits Interactive Product Guide





Product Characteristics

**Test Your Oven** 

**Baked Biscuits** 

Frozen Biscuit Dough

**Troubleshooting** 

Recipes & Merchandising

#### PILLSBURY'S RIGHT TO WIN

This interactive guide was designed to be the ultimate resource for Pillsbury™ Biscuits.

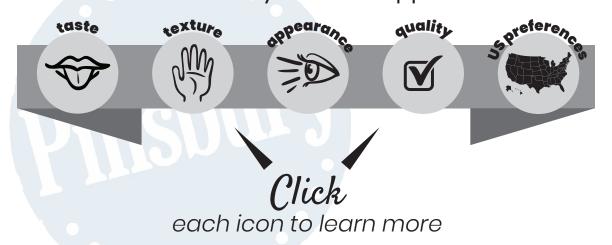
Click on the "Product Characteristics" tab to begin.



### Product Characteristics



Pillsbury™ Biscuits are popular, profitable and can be used in a variety of menu applications.

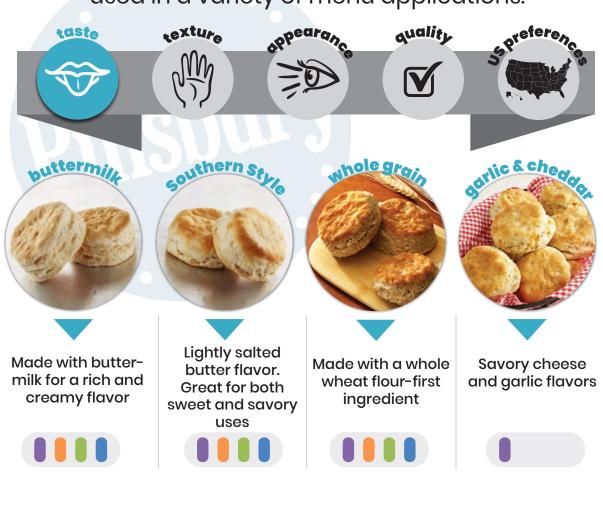




### Product Characteristics



Pillsbury™ Biscuits are popular, profitable and can be used in a variety of menu applications.



Frozen Baked Multiple Easy Split™ Sizes

### Product Characteristics



Pillsbury™ Biscuits are popular, profitable and can be used in a variety of menu applications.



### Product Characteristics

**Product Characteristics Test Your Oven Baked Biscuits** Frozen Biscuit Dough **Troubleshooting** 

Recipes & Merchandising

Pillsbury™ Biscuits are popular, profitable and can be used in a variety of menu applications.





brown in color. An uneven top gives them a homeade appearance.

### Product Characteristics



Pillsbury™ Biscuits are popular, profitable and can be used in a variety of menu applications.

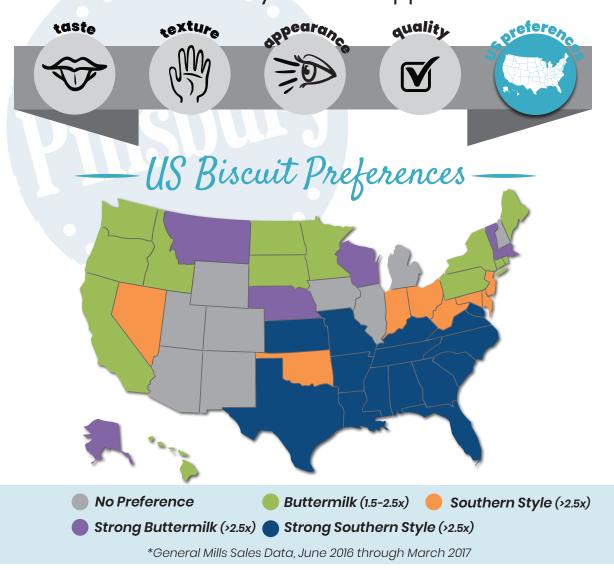




### Product Characteristics

**Product Characteristics Test Your Oven Baked Biscuits Frozen Biscuit** Dough **Troubleshooting** Recipes & Merchandising

Pillsbury™ Biscuits are popular, profitable and can be used in a variety of menu applications.



# Test Your Oven

**Product Characteristics Test Your Oven Baked Biscuits Frozen Biscuit** Dough **Troubleshooting** Recipes & Merchandising

An oven that doesn't run true to its temperature setting is unreliable and, more often than not, the cause of disappointing results. Before baking biscuits, make sure your oven is properly calibrated.

### Instructions

- 1. Watch the Oven Calibration video
- 2. Adjust oven temperature accordingly
- **3.** Bake biscuits at the adjusted temp. Note how long the baking process takes



### Baked Biscuits

**Product Characteristics Test Your Oven Baked Biscuits** Frozen Biscuit Dough **Troubleshooting** Recipes & Merchandising

Pillsbury™ Baked Biscuits offer the convenience of minimal labor and multiple warming methods without sacrificing taste & texture.



**Click** each icon to learn more



### Baked Biscuits

**Product Characteristics Test Your Oven Baked Biscuits Frozen Biscuit** Dough **Troubleshooting** Recipes & Merchandising

Pillsbury™ Baked Biscuits offer the convenience of minimal labor and multiple warming methods without sacrificing taste & texture.



- Easy preparation just thaw, heat and serve for fresh biscuits in minutes
- Individually wrapped and bakeable tray
- Superior holding ability minimizes waste

- Highly tolerant once baked, can be held in warmer for up to 2 hours
- Easy Split™ for easy sandwich applications
- Buttermilk, Southern Style and Whole Grain flavors available



Boxes arrive frozen and contain individually wrapped trays of biscuits

### **Baked Biscuits**

**Product Characteristics Test Your Oven Baked Biscuits Frozen Biscuit** Dough **Troubleshooting** Recipes & Merchandising

Pillsbury™ Baked Biscuits offer the convenience of minimal labor and multiple warming methods without sacrificing taste & texture.











No Thaw Required



No Thaw **♦▲** Required



2 Hour Thaw Recommended



10-15 sec

- Open plastic wrap and remove desired number of biscuits from tray
- Place on microwave safe plate and heat 10 seconds for 1 biscuit + 5 seconds for each additional



150°F 30 min-2 hrs

- Place biscuit tray on sheet pan (plastic wrap on). The plastic wrap stéams biscuits and prevents drying
- Place in heating çabinet at low temp (150°F or below) for up to 2 hours



325°F 6-8 min

- Remove plastic wrap and place biscuit tray on sheet pan
- Place in oven at 325°F for 6-8 minutes, or until biscuits are warm to the touch

### Baked Biscuits

**Product Characteristics Test Your Oven Baked Biscuits Frozen Biscuit** Dough **Troubleshooting** Recipes & Merchandising

Pillsbury™ Baked Biscuits offer the convenience of minimal labor and multiple warming methods without sacrificing taste & texture.











Best Consumed Immediately





Best Consumed Immediately

- Microwaving is ideal when you want to heat individual biscuits and not the entire tray
- Once biscuits have reached desired warmness, consume immediatly OR place in warming cabinet for up to 30 mins
- Warming cabinet is the ideal method for heating entire trays of biscuits
- Trays with wrap kept on & heated only in cabinet will last up to 2 hrs
- Once plastic wrap is removed, consume within 30 mins
- Oven is only recommended when you don't have access to a warming cabinet and want to heat an entire tray
- Once biscuits have reached desired warmness, consume immediatly OR place in warming cabinet for up to 30 mins

## Frozen Biscuit Dough



Pillsbury™ Frozen Biscuit Dough offers freezer to oven convenience and superior holding ability without sacrificing taste & texture.





## Frozen Biscuit Dough

Pillsbury™ Frozen Biscuit Dough offers freezer to oven convenience and superior holding ability without sacrificing taste & texture.



- Easy preparation just place, bake and serve. No thawing required
- Scratch-like flavor, texture and appearance
- Superior holding ability minimizes waste

- Bake only what you need
- Easy Split™ for easy sandwich applications
- Buttermilk, Southern Style,
   Garlic Chedder and Whole
   Grain flavors available



Boxes arrive frozen and contain individual pre-formed biscuits



## Frozen Biscuit Dough

**Product Characteristics Test Your Oven Baked Biscuits Frozen Biscuit** Dough **Troubleshooting** Recipes & Merchandising

Pillsbury™ Frozen Biscuit Dough offers freezer to oven convenience and superior holding ability without sacrificing taste & texture.





Pan placement varies depending on biscuit size.
Refer to box for recommended configuration.















If baking at home, use a quarter or half sheet pan instead of full.

## Frozen Biscuit Dough

**Product Characteristics Test Your Oven Baked Biscuits** Frozen Biscuit Dough **Troubleshooting** Recipes & Merchandising

Pillsbury™ Frozen Biscuit Dough offers freezer to oven convenience and superior holding ability without sacrificing taste & texture.



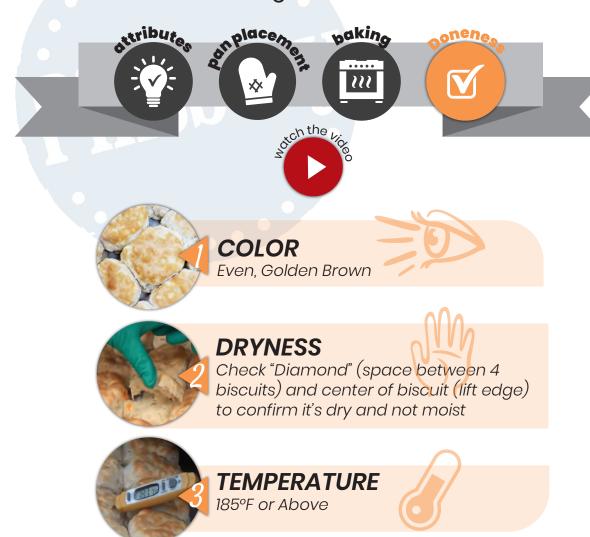
Whenever possible, It's ideal to bake biscuits with your customer on site in their oven

Once baked, allow biscuits to rest 10-15 minutes before consumption

# Frozen Biscuit Dough



Pillsbury™ Frozen Biscuit Dough offers freezer to oven convenience and superior holding ability without sacrificing taste & texture.



## Troubleshooting





### Troubleshooting





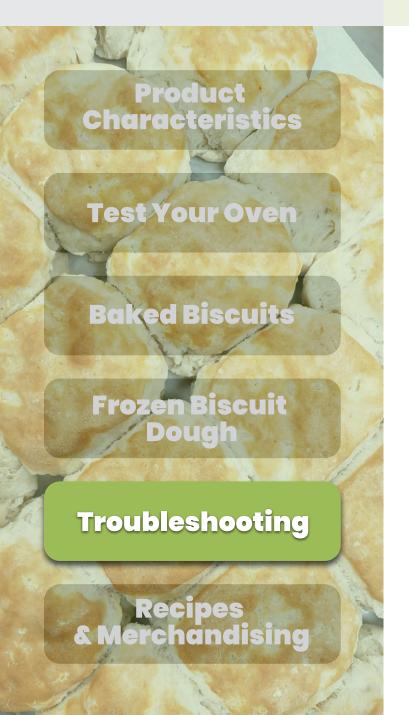


Incorrect oven temp and/or bake time.



Follow label directions for proper temp and bake time.

### Troubleshooting







Biscuits may have been partially thawed prior to baking.



Keep dough frozen, remove only the amount needed.

## Troubleshooting







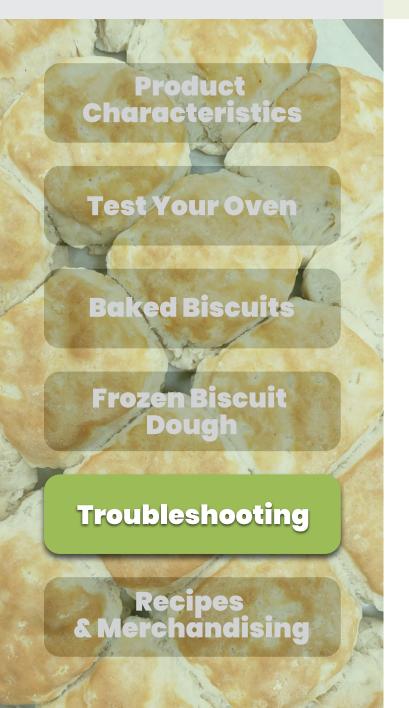
Incorrect oven temp or bake time.

Biscuits kept in heating cabinet too long.



Calibrate oven to test if it runs too low or high. Adjust bake time accordingly.

## Troubleshooting





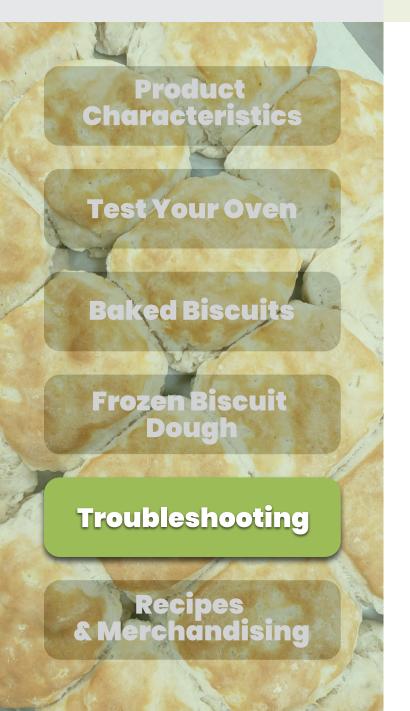


Oven temp too low (frozen dough). Biscuits may have been partially thawed prior to baking.



Calibrate oven to test if it runs too low or high. Adjust bake time accordingly. Always bake from frozen.

## Troubleshooting







Incorrect panning of biscuits.



Place biscuits in a honeycomb shape so that edges are just touching.

## Recipes & Merchandising









waffle sandwich

biscuits & gravy

breakfast cups







fried dough bites

biscuit versatility

additional recipes

Eye-Catching Ideas
For your next event





displays & sampling

